

Illustrated Parts	1994-10	
List	I9401024	

LR 12

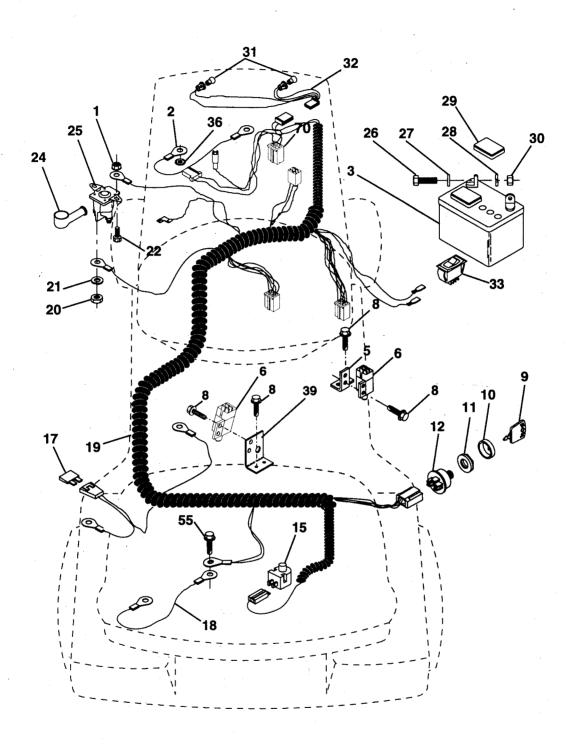
(HC12R38B) 954002701



Repair Parts Manual

Ride Mower

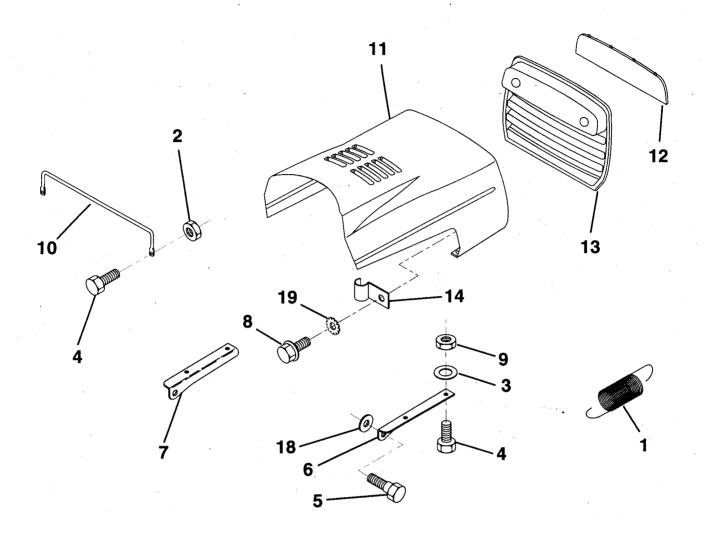
TRACTOR-MODEL NO. LR12 (HC12R38B), PRODUCT NO. 954 00 27-01 ELECTRICAL



TRACTOR-MODEL NO. LR12 (HC12R38B), PRODUCT NO. 954 00 27-01 ELECTRICAL

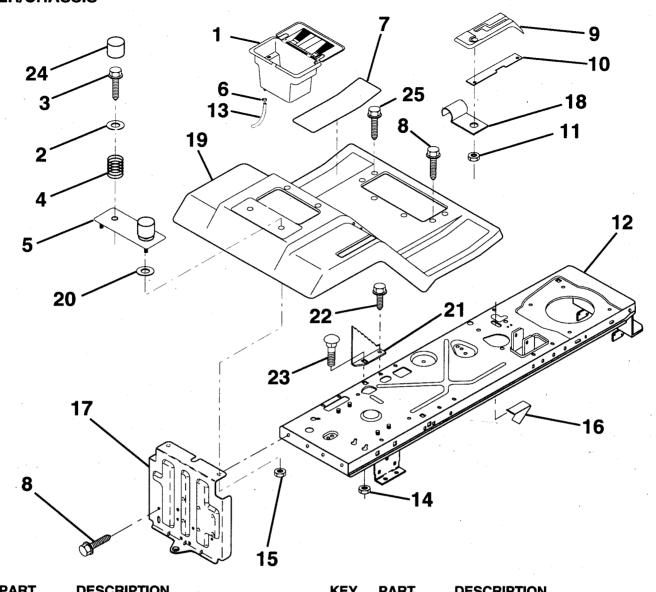
KEY NO.	PART NO.	DESCRIPTION
1 2 3 5 6 8	873640400 532108423 532133909 532108236 532109553 817021008	Nut, Hex, Keps 1/4-20 Assembly, Cable Battery Bracket, Switch Switch, Interlock, 4 Terminal Screw, Hex Head, Self-Tapping
9 10 11 12 15 17 18 19 20 21 22	532128353 532143132 873350400	#10-24 x 1/2 Key, Molded Cover, Ignition Key Nut, Ignition Switch, Ignition Switch, Plunger Fuse Assembly, Cable Harness, Ignition Nut, Hex, Jam 1/4-20 Washer, Lock 1/4 Bolt, Hex, Fin.
24 25 26 27 28 29 30 31 32 33 36 39 55 70	819091016 810040400 532121264 873220400 532004152 532136850 532110712 811150400 532141735	1/4-20 UNC x 1/2 Grade 5 Cover, Terminal Solenoid Bolt, Hex Head 1/4-20 UNC x 3/4 Washer 9/32 x 5/8 x 16 Gauge Washer, Lock 1/4 Cap, Battery Nut, Hex, Fin. 1/4-20 UNC Bulb, Light Harness, Headlight Switch, Light Washer, Lock, Internal Tooth 1/4 Bracket, Switch Clutch Screw, Thdrol 5/16-28 x 1/2 Harness Engine

TRACTOR-MODEL NO. LR12 (HC12R38B), PRODUCT NO. 954 00 27-01 HOOD



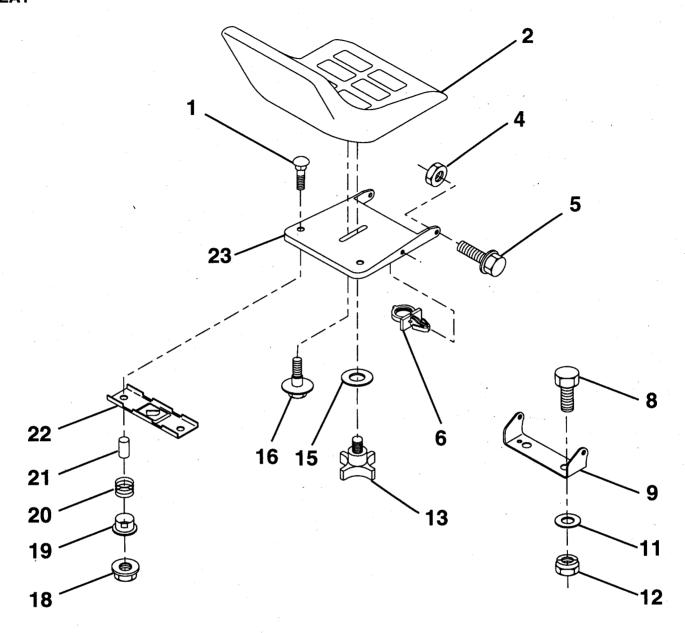
KEY NO.	PART NO.	DESCRIPTION	KEY NO.	PART NO.	DESCRIPTION
1	532124657	Spring, Ext	10	532123693	Brace, Hood
2	873680400	Nut, Keps	11	532140463	Hood
3	819091416	Washer 9/32 x 7/8 x 16 Ga	12	532122035	Lens, Headlight Bar
4	874780412	Bolt, Fin Hex 1/4-20 x .75	13	532127029	Grille
5	532139888	Bolt, Shoulder 5/16-18	14	532124996	Clip, Line Fuel
6	532122549	Bracket Hood RH	18	819111116	Washer 11/32 x 11/16 x 16 Ga
7	532122548	Bracket Hood LH	19	811030400	Washer Lock 1/4 Ext/Int Tooth
8	817521312	Screw, Sltd Hex Hd w/Pl Washer	NOT	E: All compor	nent dirriensions given in U.S. inches
9	873800400	Nut, Lock w/Insert 1/4-20		1 inch = 25	

TRACTOR-MODEL NO. LR12 (HC12R38B), PRODUCT NO. 954 00 27-01 FENDER/CHASSIS



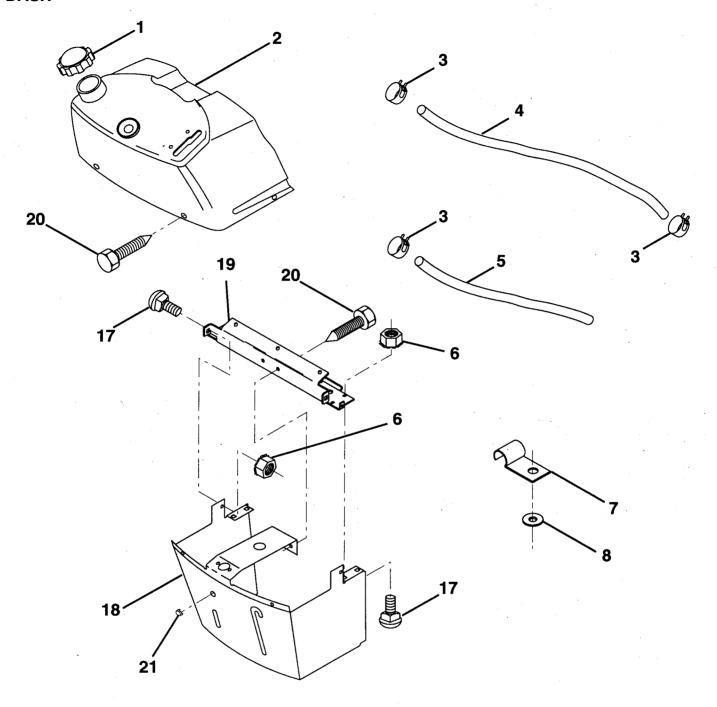
NO.	NO.	DESCRIPTION	NO.	NO.	DESCRIPTION
1	532129965	Case Asm. Battery	15	873640400	Nut Keps Blk Hex 1/4-20
2	819132012	Washer 13/32 x 1-1/4 x 12 Ga.	16	532141736	Switch Actuator
3	817490612	Screw Thdrol. 3/8-16 x 3/4	17	532140782	Drawbar Asm.
4	532124181	Spring seat	18	532126470	Clip Insulated
5	532125142	Plate Asm. Pnt Battery Fender	19	532140956	Fend/Foot Asm. Pnt Shf. Fnd.
6	532109596	Clamp Hose Olive	20	819091413	Washer 9/32 x 7/8 x 13 Ga.
7	532126700	Pad Footrest Rubber Deluxe	21	532140297	Bracket Stop Depth
8	817490512	Screw Thdrol. 5/16-18 x 3/4	22	817490508	Screw Thdrol 5/16-18 x 1/2
9	532126995	Console Shf. 6sp W/lgn.	23	872110506	Bolt Rd hd sgnk. 5/16-18 x 3/4
10	532139783	Plate Lock Shift	24	532124238	Cap Spring Seat
11	532124346	Nut Self Thd. Wsh-Hd 1/4	25	817190516	Scr-Hex S.T. 5/16-18 x 1
12	532145190	Chassis Asm. Weldment			
13	532109238	Tube Plastic	NOT	E: All compor	nent dimensions given in U.S. inches
14	873680500	Nut Crownlock 5/16-18		1 inch = 25	

TRACTOR-MODEL NO. LR12 (HC12R38B), PRODUCT NO. 954 00 27-01 SEAT



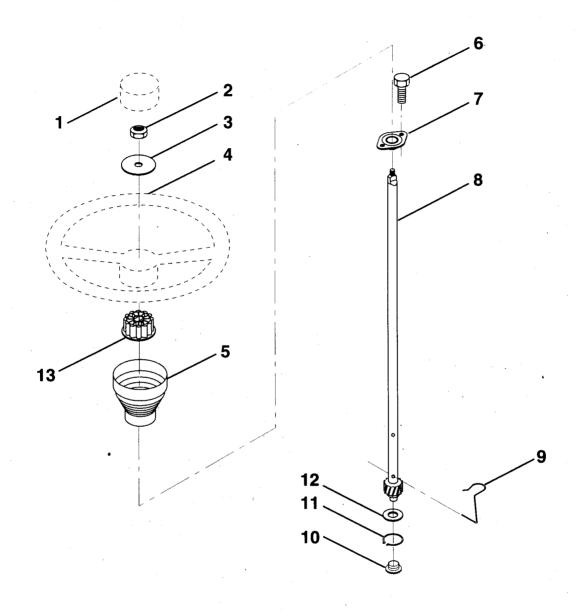
KEY NO.	PART NO.	DESCRIPTION	KEY NO.	PART NO.	DESCRIPTION
1	872050411	Bolt, Carriage 1/4-20 x 1-3/8	15	819171912	Washer 17/32 x 1-3/16 x 12 Gauge
2	532134647	Seat	16	532127018	Bolt, Shoulder
4	873800500	Nut, Hex, Crownlock 5/16-18	18	532123976	Nut, Hex, Large, Flange Lock
5	532139888	Bolt, Shoulder 5/16-18 UNC	19	532121248	Bushing, Snap
6	532145006	Clip, Insulated	20	532121250	Spring, Compression
8	874760616	Bolt, Hex, Fin. 3/8-16	21	532134300	Spacer, Split, Large .28 ld. x .96
9	532140551	Bracket, Pivot, Seat	- 22	532121246	Bracket, Switch Mounting
11	819133210	Washer 12/32 x 2 x 10 Gauge	23	532140552	Pan, Seat
12	873800600	Nut, Hex, Crownlock 3/8-16 UNC			
13	532120068	Knob, Seat	NOT	E: All compon 1 inch = 25	ent dimensions given in U.S. inches .4 mm

TRACTOR-MODEL NO. LR12 (HC12R38B), PRODUCT NO. 954 00 27-01 DASH



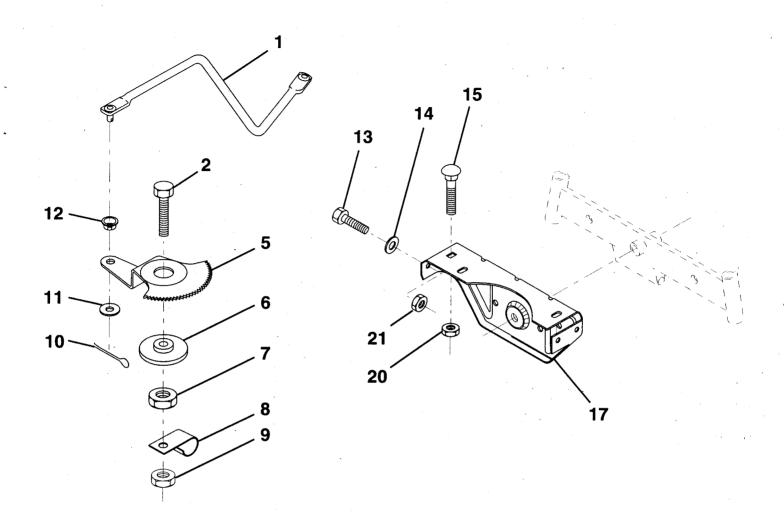
KEY NO.	PART NO.	DESCRIPTION	KEY NO.	PART NO.	DESCRIPTION
1	532141523	Cap, Fuel Tank	17	872110404	Bolt, Carriage 1/4-20 x 1/2 Grade 5
2	532138392	Assembly, Dash & Fuel Tank	18	532131886	Support Assembly, Dash
3	532123487	Clamp, Hose	19	532134744	Brace, Cross
4	532008544	Line, Fuel	20	817060408	Screw, Self-Tapping 1/4-20 x 1/2
5	532008548	Line, Fuel	21	532134014	Plug, Dome, Black
6	873640400	Nut, Hex, Keps 1/4-20			.
7	532124996	Clip, Fuel Line	NOT		ent dimensions given in U.S. inches
0	819091216	Washer 9/32 x 3/4 x 16 Gauge		1 inch = 25	0.4 mm

TRACTOR-MODEL NO. LR12 (HC12R38B), PRODUCT NO. 954 00 27-01 STEERING WHEEL



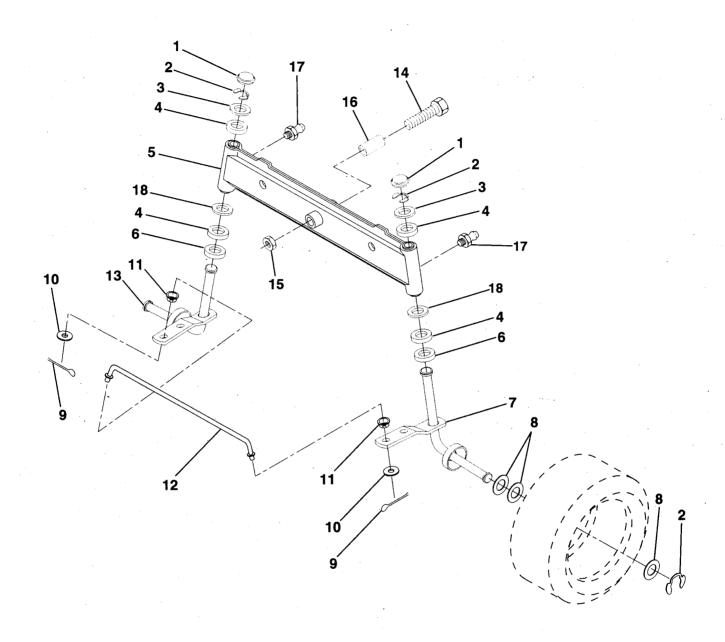
NO.	NO.	DESCRIPTION	NO.	NO.	DESCRIPTION
1	532126805	Insert, Steering Wheel	9	532124210	Clip, Steering
2	532124701	Locknut 3/8-24 UNF	10	532123438	Bushing, Lower, Steering
-3	819133808	Washer 12/32 x 2-3/8 x 8 Gauge	11	812000045	Ring, Retaining
4	532121472	Steering Wheel	12	819211616	Washer 21/32 x 1 x 16 Gauge
.5	532121897	Sleeve, Steering	13	532104820	Adaptor, Steering Wheel
6	817431008	Screw, Hex Head #10-16 x 1/2			•
- 7	532102803	Bushing, Steering	TOM	E: All compor	nent dimensions given in U.S. inches
8	532123651	Shaft, Steering		1 inch = 25	

TRACTOR-MODEL NO. LR12 (HC12R38B), PRODUCT NO. 954 00 27-01 SECTOR GEAR / AXLE SUPPORT



KEY NO.	PART NO.	DESCRIPTION	KEY NO.	PART NO.	DESCRIPTION
1	532132566	Link, Drag	12	532126847	Bushing
2	874780828	Bolt, Hex, Fin. 1/2-13 x 1-3/4	- 13	874760512	Bolt, Hex Head 5/16-18 UNC x 1
. 5	532121926	Gear, Sector	14	819111416	Washer 11/32 x 7/8 x 16 Gauge
6	532121927	Bushing	15	872110606	Bolt, Carriage 3/8-16 UNC x 3/4
7	873030800	Nut, Heavy Hex, Top Lock	17	532137096	Support, Front Axle
		1/2-13 UNC	20	873680600	Nut, Crownlock 3/8-16
8	532126472	Clip, Insulated	21	873680500	Nut, Hex, Crownlock 5/16-18
9	873680800	Nut, Crownlock 3/8-16			· · · · ·
10	876020412	Pin, Cotter 1/8 x 3/4	NOT	E: All compor	nent dimensions given in U.S. inches
11	819131316	Washer 13/32 x 13/16 x 16 Gauge		1 inch = 25	

TRACTOR-MODEL NO. LR12 (HC12R38B), PRODUCT NO. 954 00 27-01 FRONT AXLE

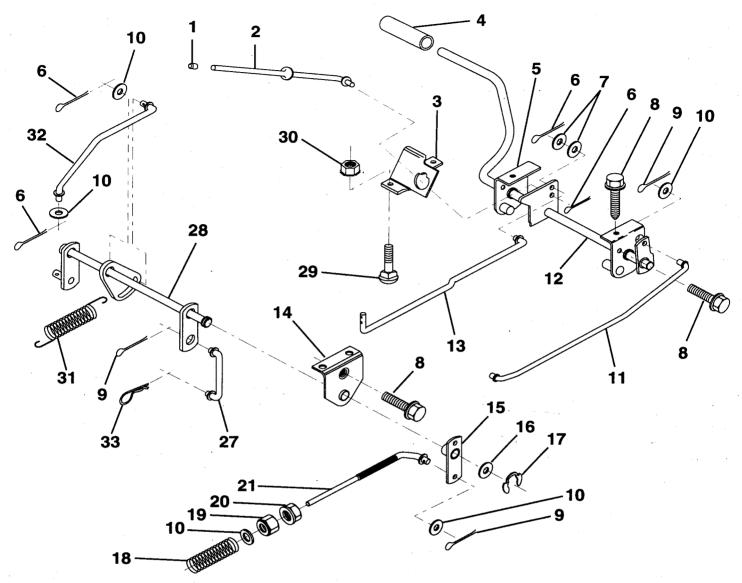


KEY NO.	PART NO.	DESCRIPTION	KEY NO.	PART NO.	DESCRIPTION
1	532121232	Cap, Spindle	11	532126847	Bushing
2	812000029	Ring, Clip	12	532130465	Tie Rod
- 3	532121748	Washer 25/32 x 1-5/8 x 16 Gauge	13	532137061	Spindle Assembly, L.H.
4	532124937	Bearing	14	874011056	Bolt Hex 5/8-11 Unc x 3-1/2
5	532142033	Axle. Front	15	873901000	Nut Lock Flange 5/8-11 Unc
6	532124931	Bearing, Thrust	16	532110438	Spacer Bearing
7	532137062	Spindle Assembly, R.H.	17	532124836	Fitting Grease
8	532121749	Washer 25/32 x 1-1/4 x 16 Gauge	18	819272016	Washer 27/32 x 1-1/4 x 16 Ga.
9	876020412	Pin, Cotter 1/8 x 3/4			
10	819131316	Washer 13/32 x 13/16 x 16 Gauge	NOT	F. All compoi	nent dimensions given in U.S. inches

HARDWARE SHOWN LARGER FOR EASIER IDENTIFICATION

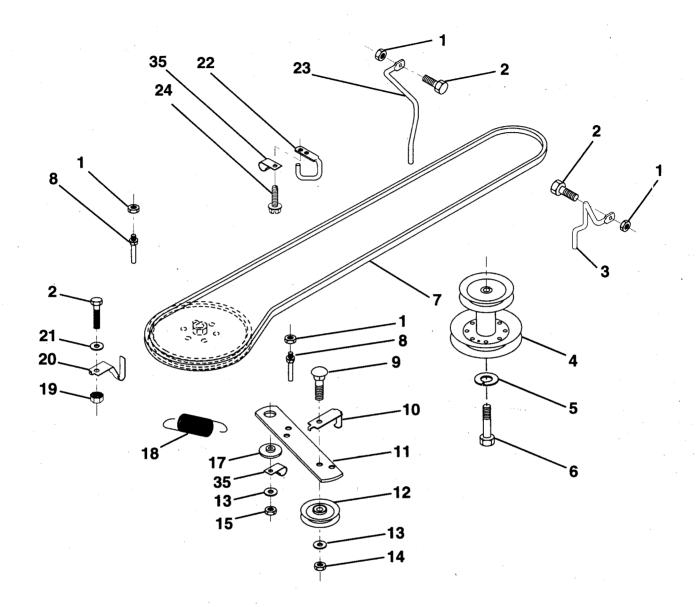
1 inch = 25.4 mm

TRACTOR-MODEL NO. LR12 (HC12R38B), PRODUCT NO. 954 00 27-01 BRAKE / REAR MOWER LIFT ASSEMBLY



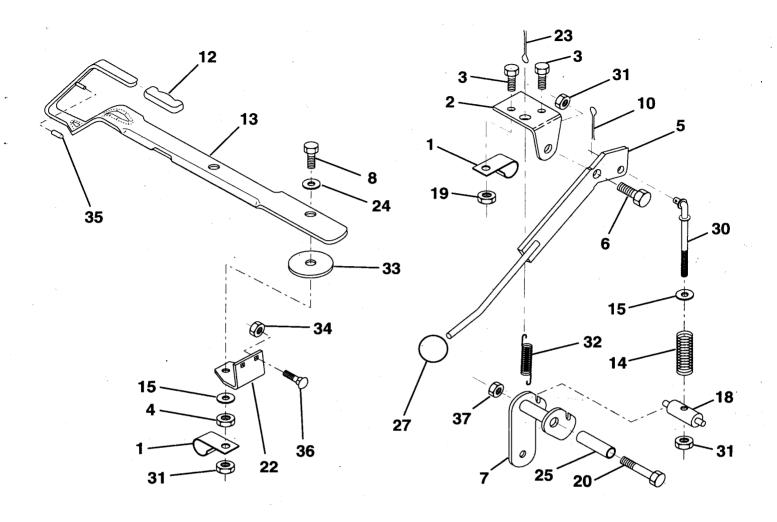
KEY NO.	PART NO.	DESCRIPTION	KEY NO.	PART NO.	DESCRIPTION
1	532071673	Cap, Plunger	15	532133332	Assembly, Brake, Pivot, Arm
2	532123436	Rod, Parking Brake	16	819251816	Washer 25/32 x 1-1/8 x 16 Gauge
3	532123437	Bracket, Parking Brake	17	812000034	Ring, Klip
4	532008883	Cover, Pedal	18	532106888	Spring, Brake Rod
5	532132205	Bracket, Clutch/Brake Pedal, L.H.	19	873350600	Nut, Hex, Jam 3/8-16 UNC
6	876020312	Pin, Cotter 3/32 x 3/4	20	873680600	Nut, Crownlock 3/8-16 UNC
7	819131016	Washer 13/32 x 5/8 x 16 Gauge	21	532131460	Rod, Brake, Rear
8	817490508	Screw, Hex Head, Thd., Roll.	27	532136780	Link, Lift, Rear
		5/16-18 x 1/2	28	532140777	Assembly, Rear Mower Lift
9	876020412	Pin, Cotter 1/8 x 3/4	29	872110506	Bolt, Rd Hd Sqnk 5/16-18 UNC
10	819131316	Washer 13/32 x 13/16 x 16 Gauge	30	873510500	Nut, Hex, Keps 5/16-16 UNC
11	532123543	Rod, Brake, Front	31	532133095	Spring, Counterbalance
12	532139934	Assembly, Clutch/Brake Pedal	32	532133721	Link, Lift Lever
13	532123394	Rod, Clutch	33	532127670	Retainer Spring
14	532121978	Bracket, Lift Shaft			•
			NOT	E: All compor 1 inch = 25	nent dimensions given in U.S. inches i.4 mm

TRACTOR-MODEL NO. LR12 (HC12R38B), PRODUCT NO. 954 00 27-01 GROUND DRIVE



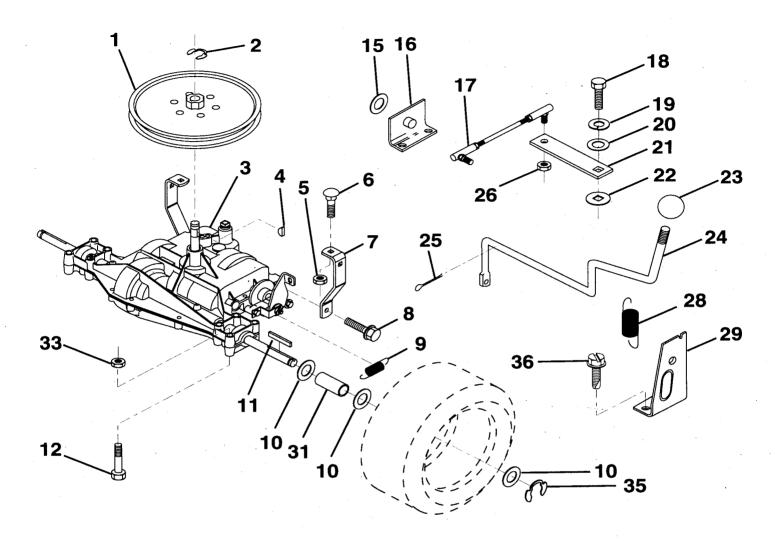
KEY NO.	PART NO.	DESCRIPTION	KEY NO.	PART NO.	DESCRIPTION
1	873680500	Nut, Crownlock 5/16-18	14	873930600	Nut, Hex, Centerlock 3/8-16 UNC
2	874760512	Bolt, Hex Head 5/16-18 UNC x 3/4	15	873680600	Nut, Hex, Crownlock 3/8-16 UNC
3	532141341	Keeper, Mower Drive, R.H.	17	532122052	Spacer, Retainer
4	532138029	Pulley, Engine	18	532131459	Spring, Extension
5	813040700	Washer, Lock 7/16	19	873510500	Nut, Hex, Keps 5/16-18 UNC
- 6	871170744	Bolt, Hex Hd. 7/16-20 UNF Grade 5	. 20	532139919	Keeper, T/A, Ground Drive Belt
7	532124525	Traction, V-Belt Drive	21	819111016	Washer 11/32 x 5/8 x 16 Gauge
8	532123405	Keeper, T/A, Ground Drive Belt	22	532123404	Keeper, Frame Ground Drive Belt
9	872140612	Bolt, Carriage 3/8-16 UNC x 1-1/2	23	532142240	Keeper, Belt LH
10	532123396	Keeper, Ground Drive Belt Idler	24	817720408	Screw, THD Cut
- 11	532140911	Arm, Ground Drive Clutch	35	532126472	Clip Insulated
12	532123674	Idler, Flat			
13	819131316	Washer 13/32 x 13/16 x 16 Gauge			

TRACTOR-MODEL NO. LR12 (HC12R38B), PRODUCT NO. 954 00 27-01 MOWER LIFT LEVER



KEY NO.	PART NO.	DESCRIPTION	KEY NO.	PART NO.	DESCRIPTION
1	532126470	Clip, Insulated	20	874760644	Bolt, Hex Head, Fin.
2	532122018	Bracket, Mower Clutch			3/8-16 UNC x 2-3/4
3	871110408	Bolt, Hex Head, Fin.	22	532132561	Bracket, Lift Lever
		1/4-20 UNC x 1/2 Grade 5	23	876020312	Pin, Cotter 3/32 x 3/4
4	873800600	Nut, Crownlock 3/8-16 UNC	24	532007672	Washer 25/64 x 1-1/4 x 12 Gauge
5	532145187	Assembly, Clutch Lever	25	532121933	Tube, Spacer
6	532106451	Bolt, Shoulder	27	532121466	Knob
7	532141435	Assembly, Mower Clutch Arm	30	532135039	Rod, Tension, Clutch
8	874930624	Bolt, i lex Head 3/8-16 UNC x 1-1/2	31	873930600	Nut, Centerlock
10	876020412	Pin, Cotter 1/8 x 3/4	32	532133435	Spring, Extension, Return
12	532122027	Handle, Lift Lever	33	532062333	Washer .390 x 1.437 x .074
13	532136658	Assembly, Lift Handle	34	873800500	Nut, Crownlock 5/16-18
14	532133939	Spring, Compression	35	532133603	Cap, Vinyl, Red
15	819131616	Washer 13/32 x 1 x 11 Gauge	36	872140506	Bolt, Carriage 5/16-18 x 3/4
18	532135107	Trunnion, Threaded 3/8-16	37	873680600	Nut, Crownlock 3/8-16
19	873680400	Nut, Crownlock 1/4-20			

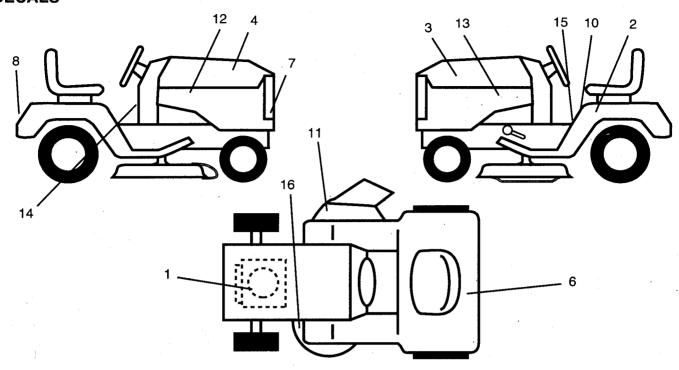
TRACTOR-MODEL NO. LR12 (HC12R38B), PRODUCT NO. 954 00 27-01 **TRANSAXLE**



KEY NO.	PART NO.	DESCRIPTION	KEY NO.	PART NO.	DESCRIPTION
1	532123385	Pulley	19	810040400	Washer, Lock 1/4
2	812000028	Ring, Retainer	20	819091210	Washer 9/32 x 3/4 x 10 Gauge
3	532142603	Transaxle, Dana Model No. 4360-79	21	532123539	Arm, Shift
4	532125096	Key, Woodruff #9	22	532105701	Washer, Shift Plate
5	873680500	Nut, Crownlock 5/16-18	23	532121247	Knob, Duckhead
6	872140506	Bolt, Carriage 5/16-18 UNC x 3/4	24	532128215	Rod Assembly, Shift
7	532123378	Strap, Torque	25	876020416	Pin, Cotter 1/8 x 1
8	817490512	Screw 5/16-18 x 3/4	26	873810500	Locknut 5/16-24 UNF
9	532110422	Spring, Brake	28	532128085	Extension, Spring
10	532121749	Washer 25/32 x 1-1/4 x 16 Gauge	29	532128084	Support Handle Shift, RH
11	532123583	Key, Square	31	532109502	Spacer Split
12	874760644	Bolt, Hex, Fin. 3/8-16 Unc x 2-3/4	33	873680600	Nut Crownlock 3/8-16 Unc
15	819171616	Washer 17/32 x 1 x 16 Gauge	35	812000001	E-Ring
16	532124600	Support Handle Shift, LH	36	817720408	Screw Thd. cut 1/4-20 x 1/2
17	532123632	Link, Shift			
18	874550412	Bolt, Hex, Fin.			
,	2	1/4-28 UNF x 3/4 Grade 8	TON	E: All compon	ent dimensions given in U.S. inche

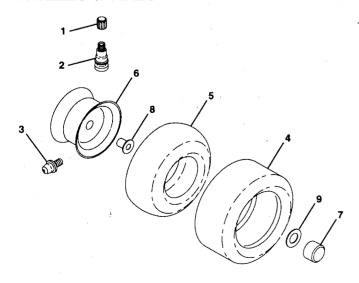
1 inch = 25.4 mm

TRACTOR-MODEL NO. LR12 (HC12R38B), PRODUCT NO. 954 00 27-01 DECALS



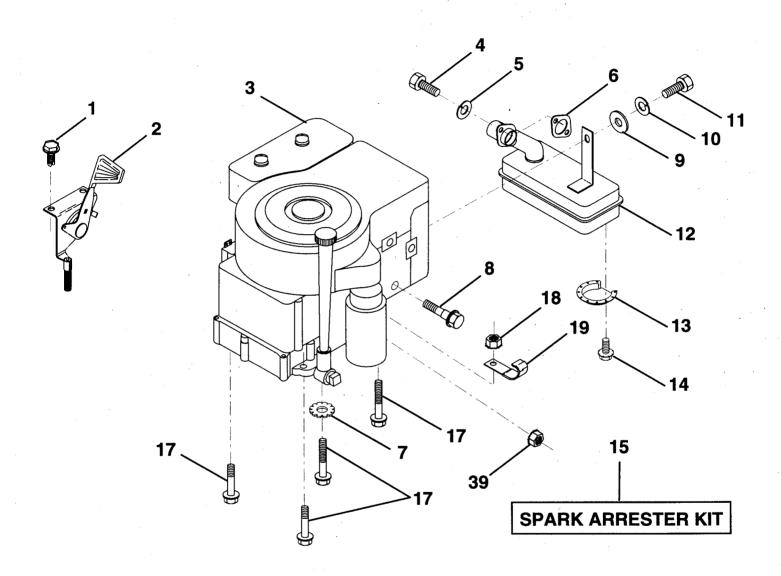
KEY NO.	PART NO.	DESCRIPTION	KEY NO.	PART NO.	DESCRIPTION
1	532120601	Decal, Engine, HP	12	532143808	Decal, Hood, Insert, R.H.
· 2	532135073	Decal, Indicator	13	532143809	Decal, Hood, Insert, L.H.
. 3	532140379	Decal, Hood, L.H.	14	532145437	Decal, Europe Stand CE
4	532140378	Decal, Hood, R.H.	15	532138269	Decal, Instruction, Operating
6	532121549	Decal, Caution Battery	16	532136832	Decal, V-Belt Schematic
7	532126860	Decal, Lightbox		532146215	Manual, Owner's(English)
8	532131582	Decal, Logo, Fender		532146216	Manual, Owner's(French)
10	532133795	Decal, Fender, Caution			
11	532137259	Decal, Warning, Multi-Language	Avai	lable accessori CER 38	es not included with tractor: Grass Catcher

WHEELS & TIRES



KEY NO.	PART NO.	DESCRIPTION
1	532059192	Cap, Valve Stem
2	532065139	Stem, Valve
2 3	532124957	Fitting, Grease (Front Wheels Only)
4	532137422	Tire, Front
	532132703	Tire, Rear
5	532059904	Tube, Front Tire
		(Optional - Service Item Only)
	532008134	Tube, Rear Tire
		(Optional - Service Item Only)
6	532140298	Rim, Front
	532140453	Rim, Rear
7	532104757	Cap, Hub Axle
8	532124959	Bearing Flange
9	532121748	Washer 25/32 x 1-5/8 x 16 Gauge

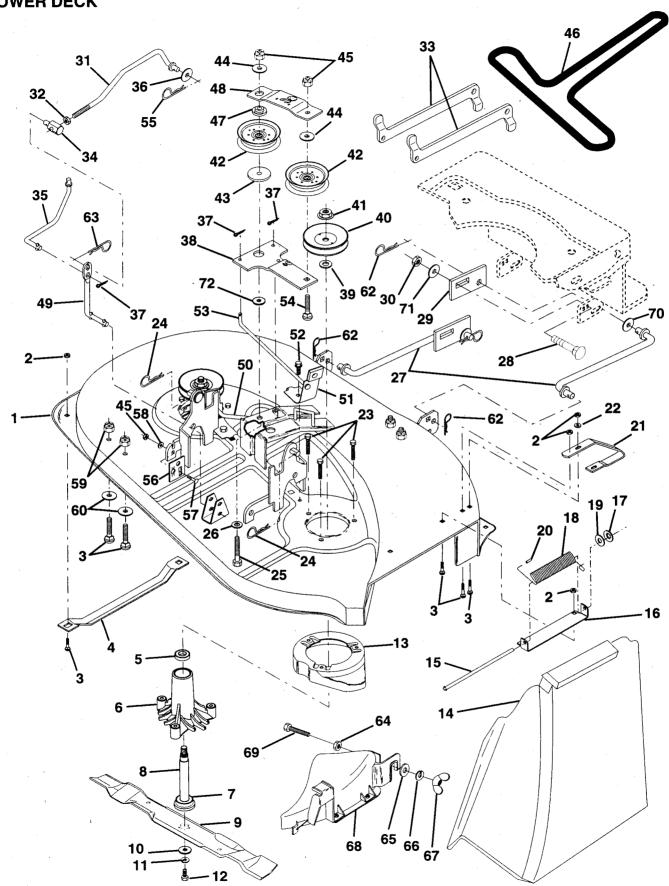
TRACTOR-MODEL NO. LR12 (HC12R38B), PRODUCT NO. 954 00 27-01 ENGINE



TRACTOR-MODEL NO. LR12 (HC12R38B), PRODUCT NO. 954 00 27-01 ENGINE

KEY NO.		DESCRIPTION
1	817060408	Screw, Hex Head, Thread Cutting 1/4-20 x 1/2
2	532132752	Control, Throttle
2 3		Engine, Briggs & Stratton, 12 HP, Model #283707
. 4	871070512	Screw, Hex Cap Hd. 5/16-18 x 3/4
5	810040500	Washer, Lock, Heavy Helical Spring 5/16
6	532125593	Gasket, Exhaust
7	811050600	Washer, Lock Ext. Tooth 3/8
8	532121094	Bolt, Shoulder 5/16
9	819101216	Washer 5/16 x 3/4 x 16 Gauge
10	810040400	Washer, Lock, Heavy Helical Spring 1/4
11		Bolt, Hex, Fin. (Order from Engine Manufacturer)
12	532137437	Muffler
13		Deflector, Muffler
14		Screw, Spider lock Hex Hd 8 x 1/2
15	532137180	Arrester, Spark (Optional Equipment)
17	817490624	Screw, Hex Washer Head, Thd., Roll. 3/8-16 x 1-1/2
18	873510600	Nut, Hex, Keps 3/8-16
19	532124996	Clip, Fuel Line
30	873510400	Nut, Keps Hex 1/4-20

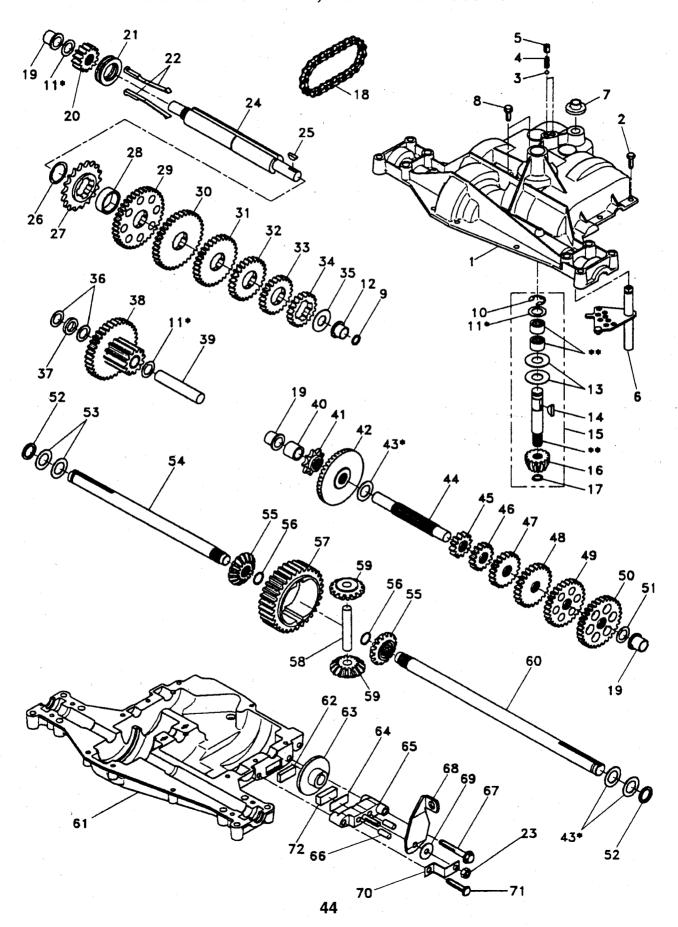
TRACTOR-MODEL NO. LR12 (HC12R38B), PRODUCT NO. 954 00 27-01 MOWER DECK



TRACTOR-MODEL NO. LR12 (HC12R38B), PRODUCT NO. 954 00 27-01 MOWER DECK

KEY NO.	PART NO.	DESCRIPTION	KEY NO.	PART NO.	DESCRIPTION
1	532142830	Mower Deck Assembly	40	532129206	Pulley, Mandrel
2	873680500	Nut, Lock Hx w/Ins 5/16-18	41	532137266	Nut, Flangelock 9/16
3	872140506	Bolt, Carriage 5/16-18 x 3/4	42	532121316	Pulley, Flat Idler
4	532125074	Runner, L.H.	43	532122052	Spacer, Retainer
5	532110485	Bearing	44	819131612	Washer 13/32 x 1 x 12 Gauge
6	532128774	Housing, Mandrel	45	873800600	Nut, Lock Hex w/Wsh 3/8-16
7	532129895	Bearing	46	532126520	Belt
8	532137645	Shaft and Bearing Assembly,	47	532133502	Spacer, Idler Arm
		Mandrel (Includes Key Number 7)	48	532133503	Stiffener, Idler Arm
9	532134148	Blade	49	532133551	Rod, Pivot
10	532140296	Washer, Hardened	50	532131289	Rod, Brake, L.H.
11	810030600	Washer, Lock 3/8	51	532130840	Brake Assembly
12	532850857	Bolt, Hex 3/8-24 x 1-1/4 Grade 8	52	817490512	Screw, Hex Washer Head, Thd.,
13	532140329	Stripper, Mower, Vented			Roll. 5/16-18 x 3/4
14	532106736	Shield, Deflector	53	532131288	Rod, Brake, R.H.
15	532106735	Rod, Hinge	54	872110614	Bolt, Carriage
16	532137607	Bracket Assembly, Deflector			3/8-16 x 1-3/4 Grade 5
17	532110452	Pushnut	55	532124961	Spring, Retainer
18	532123713	Spring, Deflector	56	532136782	Adjustment Plate, Rear Link, L.H.
19	819111016	Washer 11/32 x 5/8 x 16 Gauge		872140608	Bolt, Carriage 3/8-16 x 1
20	532105304	Cap, Sleeve		819131212	Washer 13/32 x 3/4 x 12 Gauge
21	532128772	Runner, R.H.	59	873800500	Locknut, Hex, with Washer Insert
22	819111216	Washer 11/32 x 3/4 x 16 Gauge		4	5/16-18
23	532138776	Bolt 5/16-18 x 1.25		819111112	Washer 11/32 x 11/16 x 12 Gauge
24	532124670	Retainer, Spring		532124660	Retainer Spring
25	874600636	Bolt, Hex 3/8-16 x 2-1/4	63	532124788	Retainer Spring
26	819131612	Washer 13/32 x 1 x 12 Gauge		873930600	Nut, Centerlock 3/8 - 16
27	532139756	Link Assembly, Front		819132016	Washer 13/32 x 1-1/4 x 16 Ga.
28	872140608	Bolt RDHD SQNK 3/8 - 16 x 1		810040600	Washer Lock 3/8
29	532139757	Plate Slide Link		532135651	Nut Wing
30	873800600	Nut, Lock Hex w/washer 3/8 - 16	68	532132803	Cover Asm Mulching
31	532140915	Clutch Rod, Primary		874930620	Bolt 3/8 - 16 x 1-1/4
32	873350600	Nut, Hex, Jam 3/8-16		819162016	Washer 1/2 x 1-1/4 x 16 Ga.
33	532132559	Arm, Suspension, Rear		819131610	Washer Flat 13/32 x 1 x 10 Ga.
34	532133604	Trunnion 3/8-16	72	532133943	Washer Hardened
35	532132554	Clutch Rod, Secondary		532130794	Mandrel Assembly (Includes Key
36	819131316	Washer 13/32 x 13/16 x 16 Gauge		E004 40000	Numbers 5-8, 10-12, 39 and 41)
37	876020312	Pin, Cotter 3/32 x 3/4		532142836	Mower Deck, Complete (Std. Deck
38	532133840	Idler Arm			Order Mulcher Plate Components
39	532129963	Washer .150 Thick			Separately Key Nos. 64-69)

TRACTOR-MODEL NO. LR12 (HC12R38B), PRODUCT NO. 954 00 27-01 TRANSAXLE DANA, MODEL NO. 4360-79



TRACTOR-MODEL NO. LR12 (HC12R38B), PRODUCT NO. 954 00 27-01 TRANSAXLE DANA, MODEL NO. 4360-79

	PART NO.	DESCRIPTION		PART NO.	DESCRIPTION
1	532142671	Housing, Upper	41	532105928	Sprocket, 9 Teeth
ż	532002274	Screw, Self-Tapping, Large	42	532110084	Gear, Bevel, 42 Teeth
_		1/4-20 x .734	43		* Assembly, Kit, Shim .750 Shaft
3	532134400	Ball, Detent	44	532120473	Shaft, Drive
4	532105904	Spring, Detent	45	532142678	Gear, Spur, 12 Teeth
5	532105905	Screw, Set	46		Gear, Spur, 15 Teeth
6	532138235	Kit, Shifter Assembly	47	532120407	Gear, Spur, 20 Teeth
7.	532134399	Boot, Shifter	48	532106589	Gear, Spur, 25 Teeth
8	532134791	Screw, Self-Tapping, with Sealer Square Ring	49		Gear, Spur, 28 Teeth
9	532138241	Square Ring		532105937	Gear, Spur, 31 Teeth
10	532142672	Ring, Retaining		532002226	Washer, Plain .632 x 1.00 x .060
11		Assembly, Kit, Shim .625 Shaft		532134401	Washer, Neoprene
12	532142673	Bearing, Flange	53	532002264	Washer, Plain .758 x 1.25 x .031
13	532120415	Washer, Plain .632 x 1.38 x .046	54	532120474	Axle, L.H.
14	532142674	rey, woodium, #9	33	532110081	Gear, Miter, 15 Teeth
15	532138234	Assembly, Kit, Input Shaft		532105941	Ring, Retaining
16	532110078	Pinion, Bevel, 14 Teeth		532110071	Gear, Spur, 32 Teeth
17	532105909	Ring, Retaining	58		Shaft, Cross
18	532105910	Chain, 24 Pitches		532110082	Gear, Miter, 15 Teeth
19	532105911	Bearing, Flange_		532123908	Axle, R.H.
20	532142675	Gear, Spur, 14 Teeth	61	532142680	Housing, Lower
21	532138246	Collar, Clutch	62	532120961	Puck, Friction
22	532138236	Assembly, Kit, Clutch Keys Locknut 5/16-24	63	532007294	Disc, Brake
23	873810500	Locknut 5/16-24	64	532108989	Spacer
24	532142676	Shait, intermediate		532120953	Jaw, Brake
25	532002244	Key, Woodruff, #61	66	532120954	Pin, Dowel
26	532105916	Hing, Hetaining	67	532134799	Screw, Self-Tapping, Large
27	532120470	Sprocket, 18 Teeth	60	500100044	5/16-18 x 2.25
28	532110070	Spacer	68	532138244	Lever, Actuating
29 30	532142677	Gear, Spur, 37 Teeth	69 70	532108996	Washer, Plain .321 x 1.00 x .055
	532142681	Gear, Spur, 35 Teeth	70	532120956	Bracket, Anti-Rotation
31 32	532120405	Gear, Spur, 35 Teeth	71	532106596	Screw, Self-Tapping, Large
33	532108980	Gear, Spur, 25 Teeth	72	E201200E1	5/16-18 x 1.44
34	532120406	Gear, Spur, 22 Teeth	73	532120951 532120416	Puck, Friction
35	532134796	Gear, Spur, 19 Teeth	73	332120410	Grease
36	532105925 532002232	Washer, Plain .640 x 1.37 x .061 Washer, Plain .632 x 1.00 x .026	*	Llea in combin	ations to maintain proper electrones
37				OSE III COMDIII	ations to maintain proper clearances
38	532108978 532110079	Spacer .630 x 1.00 x .169 Assembly, Gear, Combination of	**	Order Key No.	15
50	302110018	12 Teeth and 35 Teeth		Order Key No.	. IJ
39	532124639	Shaft, Idler	NOT	F. All company	ent dimensions given in U.S. inches
40	532120472	Spacer .635 x .875 x .755	1401	1 inch = 25.	
40	JUE 120712	Opader 1000 A 1010 A 1100		1 111011 - 20.	7 111111